

Power supply:	AC220V±10%V 50HZ.
---------------	-------------------

Power consumption: static power consumption < 50W, dynamic power consumption < 100W

Motor power: 40W(brushless motor)

IP protection level: 42

Infrared quantity: 7 pairs infrared

Communication interface: switch value, optional RS232/RS485

Channel width: 600mm ~ 1000mm

Door opening speed: 0.6s

Number of passers: 30~40/min

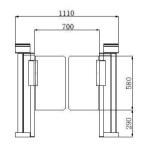
Working environment: indoor and outdoor (outdoor plus rain shed)- $25^{\circ}$ C ~  $70^{\circ}$ C

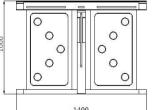
Relative humidity≤90%, no condensation

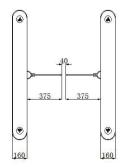
Gate opening signal: 100 low level or passive contact signal not less than 100

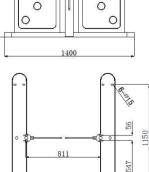
Chassis material: standard 304 stainless steel. thickness:1.2mm ~ 3.0mm

\* The appearance of the chassis can be customized according to requirements









855

96

96